

- COTTON
- COCUDAKL
- KAPAS

Kedia Stock & Commodities Research Pvt. Ltd.





Cotton Complex

Commodity	Expiry	Open	High	Low	Close	% Change
COTTONCANDY	31-May-24	60160.00	60280.00	60000.00	60120.00	-1.86
COCUDAKL	20-May-24	2,590.00	2,590.00	2,521.00	2,533.00	-2.16
COCUDAKL	20-Jun-24	2,623.00	2,623.00	2,557.00	2,571.00	-1.98
KAPAS	30-Apr-24	1,524.00	1,524.00	1,508.00	1,513.00	-0.82

International Rates


Commodity	Price	Open	High	Low	% Chg
US COTTON	83.52	83.31	83.52	83.08	0.26
ZCE COTTON	16275.00	16255.00	16325.00	16215.00	0.46
ZCE COTTON YARN	21705.00	21705.00	21705.00	21705.00	0.51
USDINR	83.28	83.28	83.19	83.23	-0.16


Cottoncandy prices experienced a notable decline of -1.86% yesterday, settling at 60,120, primarily driven by muted global demand and the anticipation of a better crop in countries like Australia. The International Cotton Advisory Committee (ICAC) projected increases in cotton-producing areas, production, consumption, and trade for the next season, 2024-25. Projections indicate a 3% increase in cotton-producing area, a 2.5% rise in production, a 2.9% increase in consumption, and a nearly 4% growth in global cotton trade compared to the previous season. Domestically, the Cotton Association of India (CAI) and the Cotton Corporation of India (CCI) revised their cotton production estimates upwards for the current season, highlighting expectations of higher output. However, India's cotton production for MY 2024/25 is estimated to decrease by 2% due to anticipated shifts in acreage towards other crops with higher returns. Similarly, China's cotton imports for MY 2024/25 are forecasted to increase to meet higher demand for textile and apparel products. The rebound in exports of textile and apparel products, coupled with increased demand, is expected to drive imports. In the spot market, prices in Rajkot, a major cotton trading hub, saw a marginal decline of -0.02% to end at 28,864.5 Rupees. From a technical perspective, the cotton market is witnessing long liquidation, indicated by a decrease of -0.9% in open interest to settle at 438 contracts, coupled with a significant price drop of -1,140 rupees. Support for Cottoncandy is identified at 59,980, with potential downside towards 59,850, while resistance is anticipated at 60,260, with a breakout potentially leading to testing of 60,410 levels.

Disclaimer: http://bit.ly/2ziDavw

kediaadvisory.com









Spot Rates

Commodity	Location	Price	% Chg
29 mm Cotton	राजकोट	28,864.50	-0.02
29 mm Cotton	कादी	29,162.00	0.41

Open Interest Snapshot

Commodity	Expiry	% Change	% Oi Change	Oi Status
COTTONCANDY	31-May-24	-1.86	-0.90	Long Liquidation

Technical Chart



SELL COTTONCANDY MAY @ 60400 SL 60800 TGT 60000-59700. MCX

Trading Levels

Commodity	Expiry	Close	R2	R1	PP	\$1	\$2
COTTONCANDY	31-May-24	60120.00	60410.00	60260.00	60130.00	59980.00	59850.00

Disclaimer: http://bit.ly/2ziDavw

@kediaadvisory

/kediaadvisory









Spot Rates

Commodity	Location	Price	% Chg
Cotton Seed Oilcake	आकोला	2,694.60	-0.12
Cotton Seed Oilcake	कादी	2,698.10	0

Open Interest Snapshot

Commodity	Expiry	% Change	% Oi Change	Oi Status
COCUDAKL	20-May-24	-2.16	11.09	Fresh Selling
COCUDAKL	20-Jun-24	-1.98	54.93	Fresh Selling

Technical Chart



BUY COCUDAKL MAY @ 2500 SL 2450 TGT 2550-2580. NCDEX


Trading Levels


Commodity	Expiry	Close	R2	R1	PP	\$1	\$2
COCUDAKL	20-May-24	2,533.00	2617.00	2548.00	2548.00	2506.00	2479.00
COCUDAKL	20-Jun-24	2,571.00	2650.00	2584.00	2584.00	2545.00	2518.00

Disclaimer: http://bit.ly/2ziDavw













Spot Rates

Commodity	Location	Price	% Chg
Kapas	राजकोट	1,493.85	-0.18
Kapas	कादी	1,511.70	0.21

Open Interest Snapshot

Commodity	Expiry	% Change	% Oi Change	Oi Status
KAPAS	30-Apr-24	-0.82	-3.27	Fresh Selling

Technical Chart



BUY KAPAS APR @ 1505 SL 1490 TGT 1525-1535. NCDEX

Trading Levels

Commodity	Expiry	Close	R2	R1	PP	S 1	\$2
KAPAS	30-Apr-24	1,513.00	1531.00	1522.00	1515.00	1506.00	1499.00

Disclaimer: http://bit.ly/2ziDavw

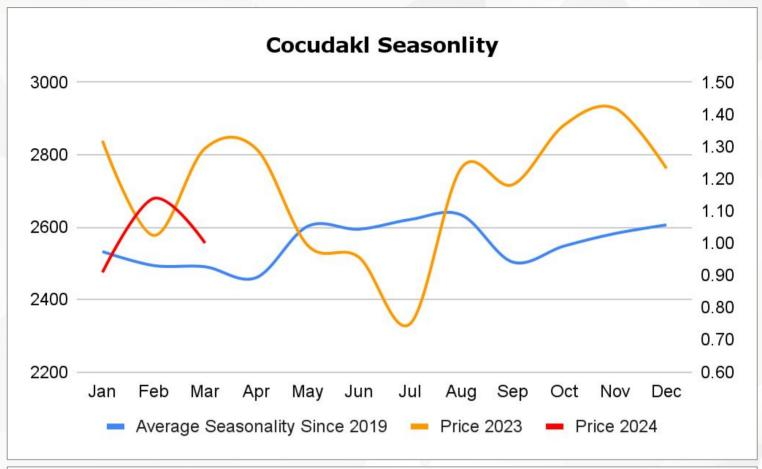
@kediaadvisory

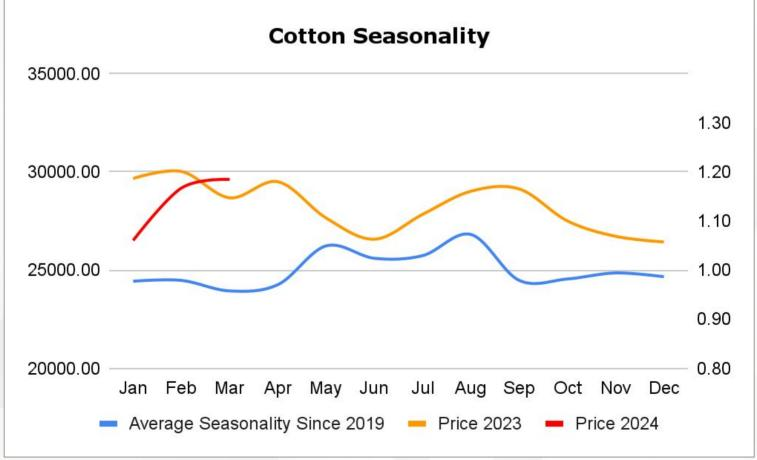
/kediaadvisory













Disclaimer: http://bit.ly/2ziDavw











This Report is prepared and distributed by Kedia Stocks & Commodities Research Pvt Ltd. Our SEBI REGISTRATION NUMBER - INH000006156. for information purposes only. The recommendations, if any, made herein are expressions of views and/or opinions and should not be deemed or construed to be neither advice for the purpose of purchase or sale through KSCRPL nor any solicitation or offering of any investment /trading opportunity. These information/opinions/ views are not meant to serve as a professional investment guide for the readers. No action is solicited based upon the information provided herein. Recipients of this Report should rely on information/data arising out of their own investigations. Readers are advised to seek independent professional advice and arrive at an informed trading/investment decision before executing any trades or making any investments. This Report has been prepared on the basis of publicly available information, internally developed data and other sources believed by KSCRPL to be reliable. KSCRPL or its directors, employees, affiliates or representatives do not assume any responsibility for or warrant the accuracy, completeness, adequacy and reliability of such information/opinions/ views. While due care has been taken to ensure that the disclosures and opinions given are fair and reasonable, none of the directors, employees, affiliates or representatives of KSCRPL shall be liable for any direct, indirect, special, incidental, consequential, punitive or exemplary damages, including lost profits arising in any way whatsoever from the information/opinions/views contained in this Report. The possession, circulation and/or distribution of this Report may be restricted or regulated in certain jurisdictions by appropriate laws. No action has been or will be taken by KSCRPL in any jurisdiction (other than India), where any action for such purpose (s) is required. Accordingly, this Report shall not be possessed, circulated and/ or distributed in any such country or jurisdiction unless such action is in compliance with all applicable laws and regulations of such country or jurisdiction. KSCRPL requires such a recipient to inform himself about and to observe any restrictions at his own expense, without any liability to KSCRPL. Any dispute arising out of this Report shall be subject to the exclusive jurisdiction of the Courts in India.



KEDIA STOCKS & COMMODITIES RESEARCH PVT LTD

Mumbai, India

SEBI REGISTRATION NUMBER - INHO00006156

For more details, please contact: +91 93234 06035 / 96195 51022

Email: info@kediaadvisory.com

Regd.Off.: 1, 2, 3 & 4, 1st Floor, Tulip Bldg, Flower Valley Complex, Khadakpada Circle, Kalyan-(W), Mumbai-421301